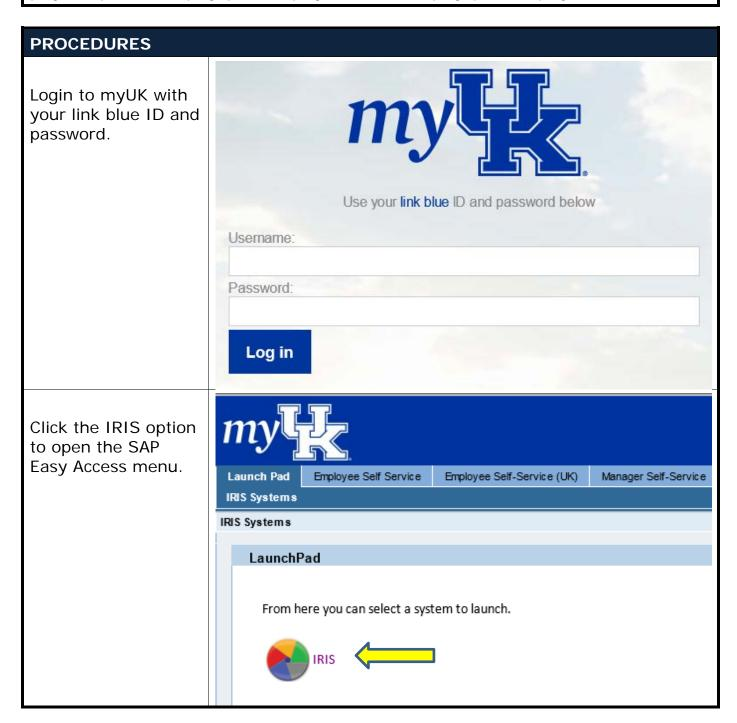
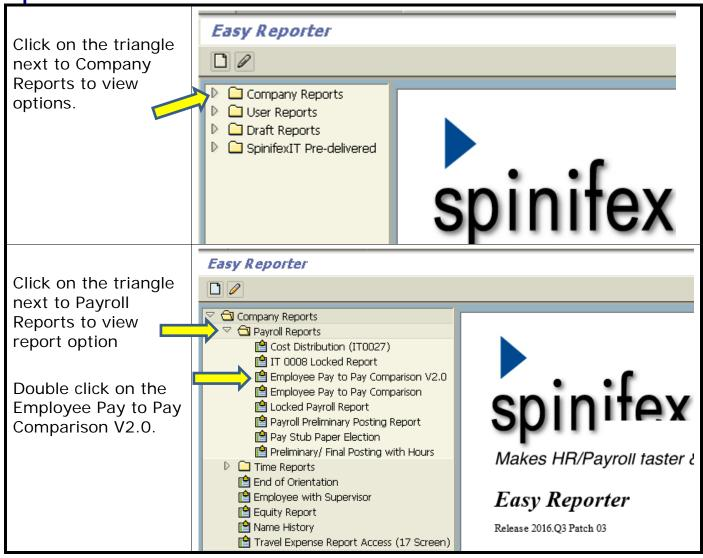
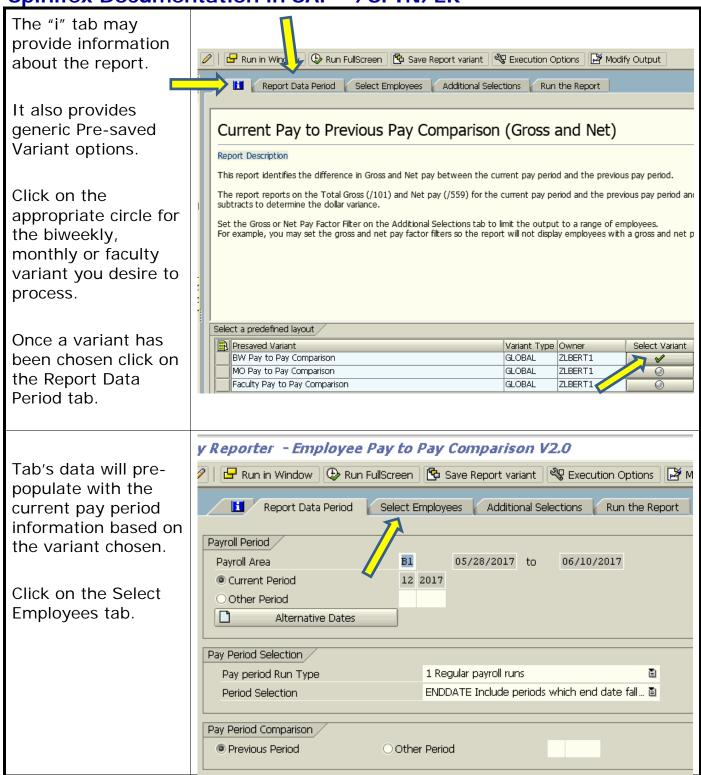
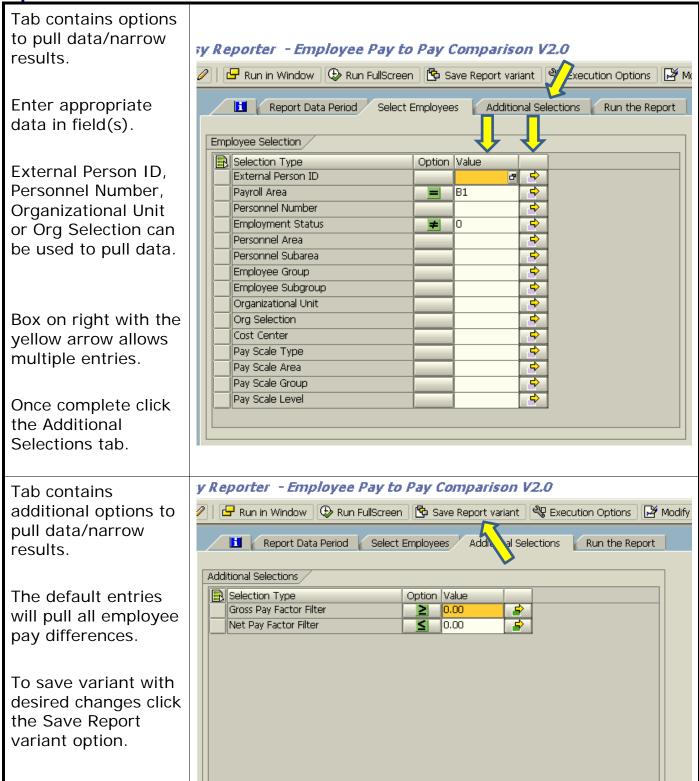
Process: Utilize Spinifex reporting software to review employee payroll previous pay period pay to current pay period pay.

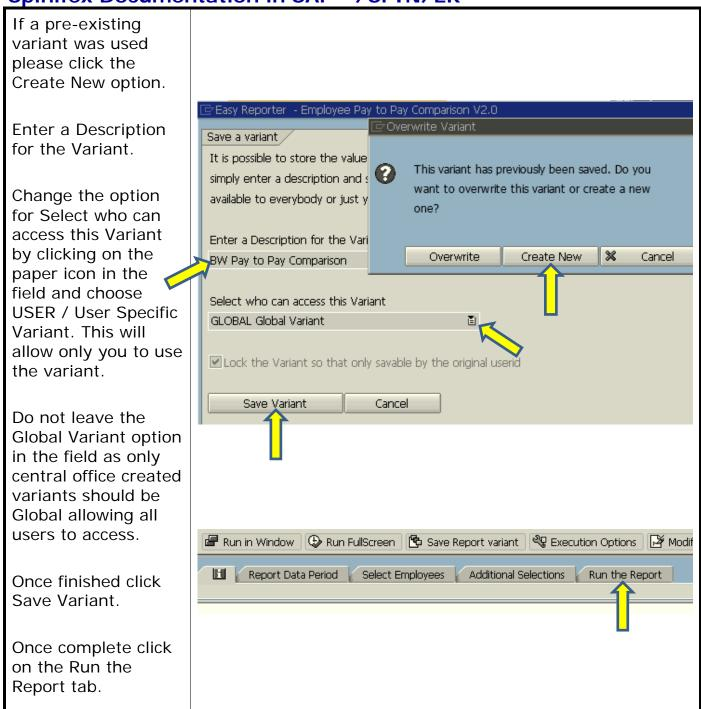


Once on the Easy Access menu press the Ctrl+Shift+F4 keys at the same SAP Easy Access time. SAP Easy Access This will bring up the Manual entry of a transaction screen. PA20 - Display HR Master Data Enter /spin/er in the PA30 - Maintain HR Master Data transaction code field. /spin/er Transaction Code Hit enter which will ✓ | × add the Spinifex Easy Reporter transaction to your Favorites section. SAP Easy Access Double click on the /SPIN/ER option to SAP Easy Access open SpinifexIT Easy Reporter. 🗸 Ġ Favorites // /SPIN/ER - Easy Reporter ■ PA20 - Display HR Master Data PA30 - Maintain HR Master Data S_PH0_48000510 - Ad Hoc Query ₩ PUOC_10 - Off-Cycle Workbench ▼ PC_PAYRESULT - Display Payroll Results **※** /SPIN/EHD - Easy Help Desk









Tab is used to process reports in the foreground or background.

Small selection of employees use the Execute Report in Foreground, Run in Window or Run Full Screen options.

Report will display on screen. (To download report proceed to page 10)

Large selection of employees use the Execute Report in Background (immediately) option.

Large reports are required to run in the background.

Proceed to next slide.

